### **BUMITAMA AGRI**

Excellence through discipline

# Quarterly Performance Nine Months of 2021

## **Table of Contents**



## **Executive Summary**

Performance Highlights Corporate Overview Contact Information



### Robust financial performance for the quarter and nine months in review

- In 3Q21, sales from CPO which accounted for 87.6% of the total, spiked 42.6% YoY to reach IDR 2,679.8 billion
  - Average selling price climbed 26.5% while sales volume rose 12.7%
  - As a result, EBITDA and net profit spiked 97.4% to IDR 1,028.7 billion and 208.4% to IDR 588.7 billion respectively. Both of which are all high time figures
- In 9M21, revenue rose 39.8% YoY to IDR 8,496.8 billion
  - Sales from CPO climbed 33.9% compared to 9M20, arising from higher volume and selling price
  - EBITDA and net profit rose 38.8% YoY to IDR 2,219.5 billion, and 69.7% YoY to IDR 1,072.8 billion respectively

### **Operational Highlights**

- In 3Q21, FFB harvest from internal source increased 0.8% over 3Q20 to reach 834,434 tons
- FFB output from internal source in 9M21 climbed 16.3% YoY to reach 2,653,848 tons
- FFB yield also rose in 9M21, by 11.5% YoY to 14.6 ton/ha, while OER was maintained at 22.7%

#### On track for a record-breaking year

- Management is confident that commodity price would remain at elevated level compared to last year's average till year end
- In operational terms, the company remains upbeat to attain this year's production growth guidance

## **Table of Contents**



## **Executive Summary**

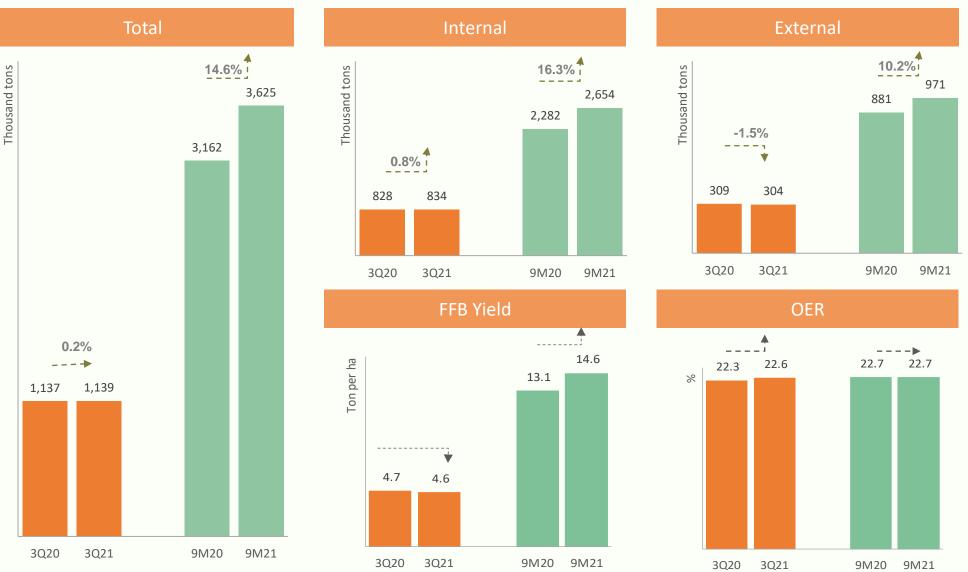
## Performance Highlights

Corporate Overview Contact Information

## Robust FFB Harvest For 2021



#### On track for a record-breaking year, attributable to operational excellence



## **Income Statement Highlights**



#### Spike in quarterly profit margins is primarily attributable to higher ASP



\* Net profit attributable to owners of the company

## Crude Palm Oil (CPO)



#### Pent-up spike in 3Q21 price as previous price-related constraint is almost out of the way



# Palm Kernel (PK)



#### YoY surge is driven by rising price and volume





Executive Summary Performance Highlights

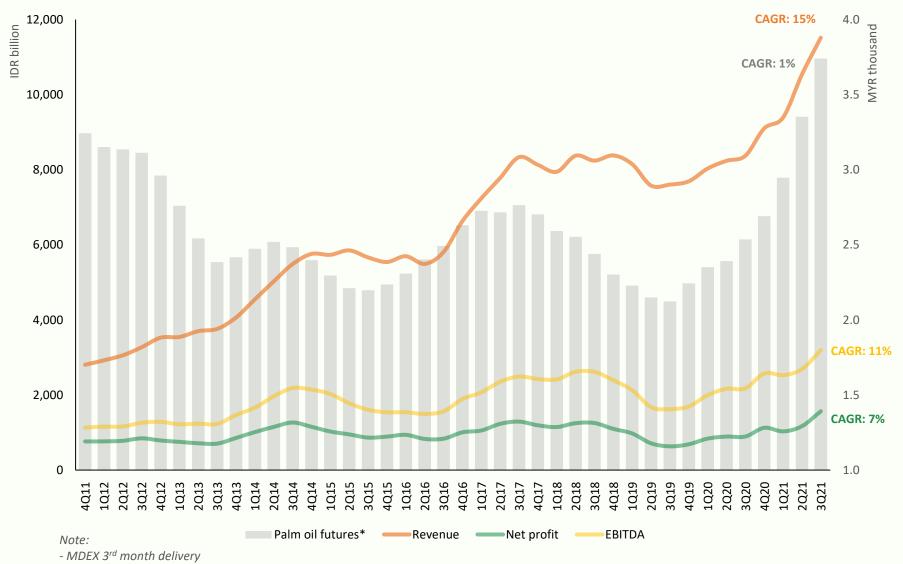
**Corporate Overview** 

**Contact Information** 

# **Rising Fundamentals – Financial Performance**



### Financial growth in the past decade amidst headwinds from external factors

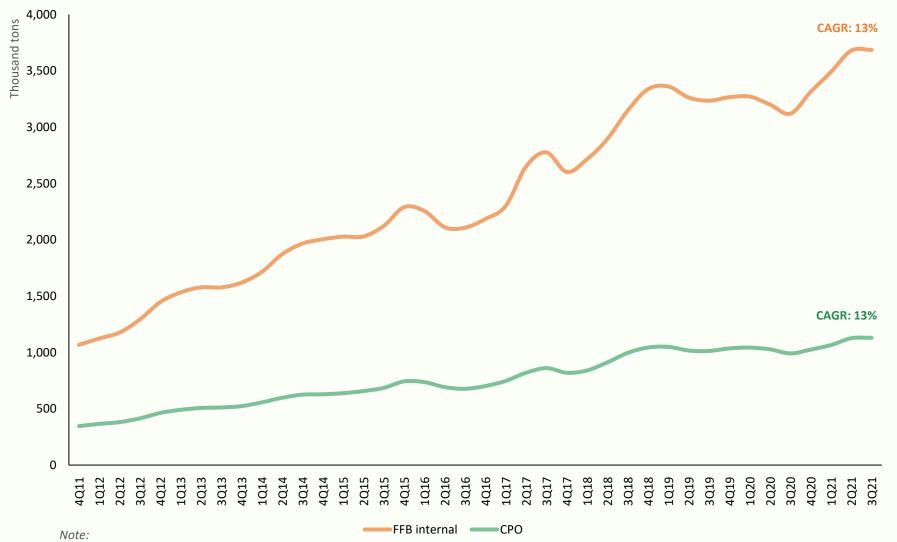


- CAGR calculation is based on 12-month rolling formula

## **Rising Fundamentals – Production Performance**



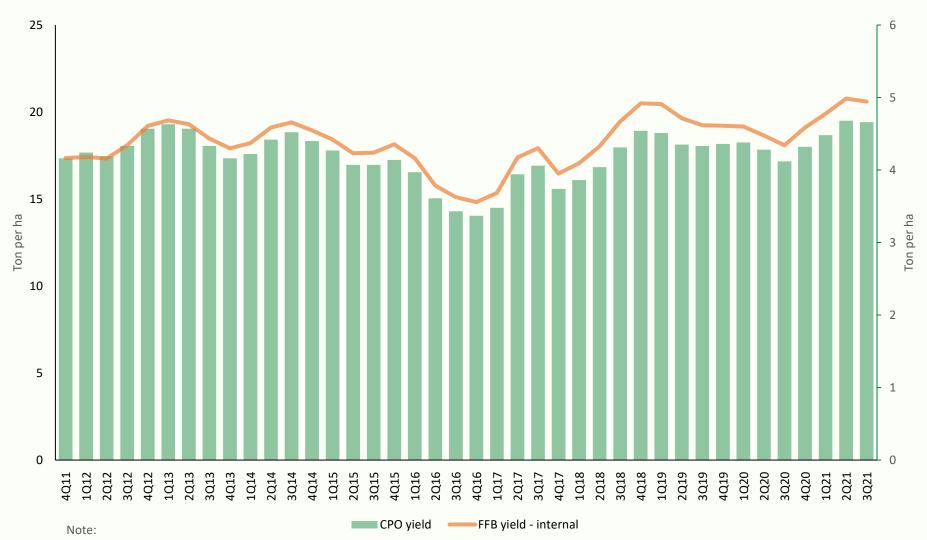
### Rising production trend fueling our performance growth



## **Rising Fundamentals – Productivity**



### Excellence through discipline is the reason behind our productivity resilience



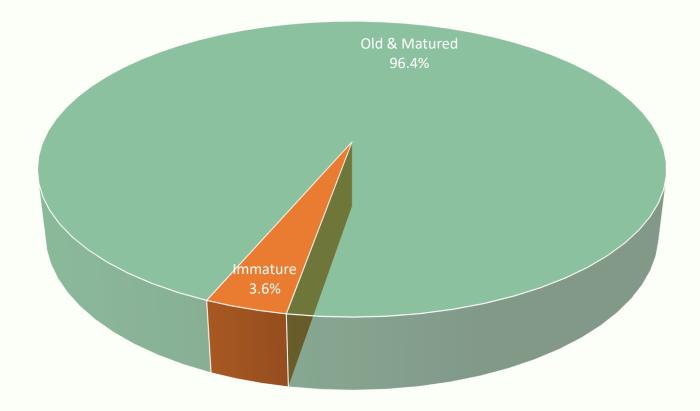
CAGR calculation is based on 12-month rolling formula

## Total Planted Area per 30 September 2021



Favorable age profile to support future growth

Planted area of about 188k hectares, consisting of nucleus estates of 133k hectares, and plasma estates of 55khectares; average age of 11.6 years old.





Executive Summary Performance Update Corporate Highlights

**Contact Information** 

### **Contact Information**





CHRISTINA LIM clim@bumitama-agri.com

#### If you need further information, please contact:



MICHAEL KESUMA mkesuma@bumitama-agri.com



LIM SIAN CHOO lim.sian.choo@bumitama-agri.com

### Bumitama Agri Ltd.

10 Anson Road #11-19 International Plaza Singapore 079903

Tel:	+65 6222 1332
Fax:	+65 6222 1336
Website:	www.bumitama-agri.com

QR code BAL's website:





## **THANK YOU**

#### **Important Notice**

This presentation has been prepared by Bumitama Agri Ltd. ("Bumitama" or the "Company") for informational purposes only. It is not to be constructed as investment or financial advice and does not constitute an offer or an invitation to invest in the Company.

This presentation may contain projections and forward-looking statements that reflect the Company's current views with respect to the future events and financial performance. These views are based on current assumptions which are subject to various risks and uncertainties which may change over time and cause actual results to differ materially from those projected. No assurance can be given that future events will occur, that projections will be achieved, or that the Company's assumptions are correct.

The information contained in this Presentation does not purport to be all-inclusive or to contain all of the information that may be material to an investor's decision. It should be noted that the information contained in this Presentation is subjected to further review, and that such information may be updated and/or amended from time to time as conditions change or more information becomes available. Some of those revisions or changes may be material. The figures stated here may also be rounded numbers from the actual figures posted in the Company's financial statements.

Each recipient of this Presentation should therefore perform their own independent analysis of the business, operations, financial condition, creditworthiness, status and affairs of Bumitama. Each recipient should also conduct their own enquiries into the adequacy, accuracy, and completeness of any information relating to the Company, as the information and data contained in this Presentation does not substitute for the recipient's independent evaluation and analysis.

This presentation is not an offering document and will be updated regularly if deemed necessary.