

## **BUMITAMA AGRI**

Excellence through discipline

Quarterly Performance Full year 2021





# Executive Summary – Full Year 2021 Performance



#### Record-breaking year for Bumitama as revenue, net profit, and EBITDA reached all-time high

- Quarterly performance was attributable to surge in palm oil and lauric oil prices amidst the less-than-expected palm oil supply within the period
  - o In 4Q21, revenue contribution from CPO and PK spiked 22% and 39% YoY respectively, to reach IDR 3,309.1 billion and IDR 442.7 billion
  - CPO saw 56% higher selling price while PK spiked even more, at 74% higher YoY. Both of which had more than offset weaker sales volume within the period
- In full year terms, revenue grossed over IDR 10 trillion for the first time on record
  - o Revenue by the Group reached IDR 12.2 trillion in 2021, or 35% higher YoY, as both price and volume increased
  - EBITDA and net profit reached fresh-new high of IDR 3.5 trillion and IDR 1.7 trillion respectively, rising by 36% and 53% versus 2020 figures

#### Despite production anomaly in 4Q21, production volume in FY21 managed to climb further

- FFB output from internal source climbed 2% YoY to reach 3.4 million tons in 2021
  - Out of the 3 operational regions, Riau estates recorded the highest YoY growth of 14%, West Kalimantan came second with 11%. On the other hand, Central Kalimantan recorded 3% lower output
- Typically, output in first quarter of the year is the lowest proportionally, but not in 2021. Output in 4Q21 turned out to be the lowest one, a first occurrence for Bumitama since becoming publicly listed in 2012

#### Double-dip La Nina event in 2021

- Average number of rainy days in Bumitama managed estates reached 190 days in 2021, or 22% more than the 10year average. Similar weather pattern as 2020
- Hence, the 2021 La Nina was referred to as double-dip because typically, La Nina events occur every 3 to 5 years or so. The last time we saw this was in the consecutive La Nina events of 2010 and 2011

#### Note:

<sup>\*</sup> Net profit mentioned above is attributable to owners of the company

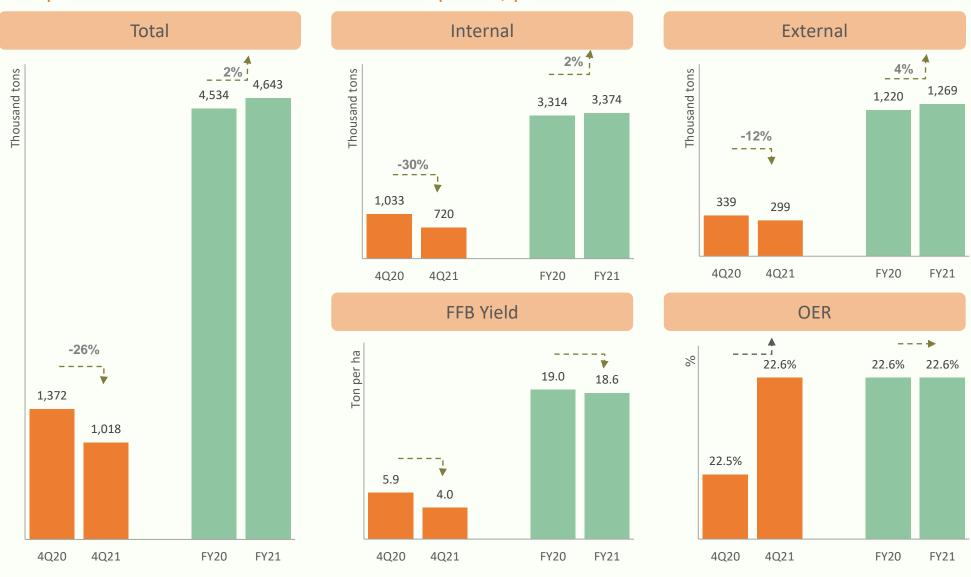




### FFB Harvest in 2021



#### Despite weather-related constraint in 4Q21 period, production volume in FY21 climbed further



# **Income Statement Highlights**



### 2021 was a milestone year for Bumitama as revenue grossed over IDR 10 trillion

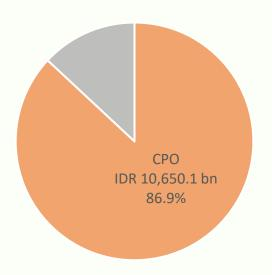


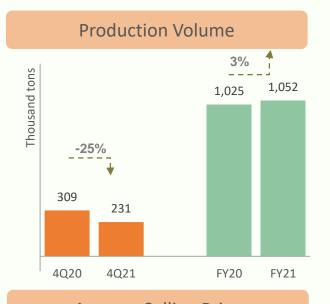
<sup>\*</sup> Net profit attributable to owners of the company

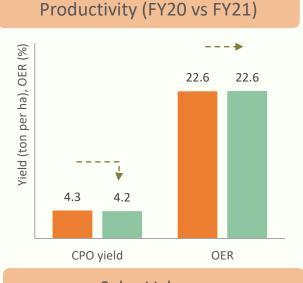
# Crude Palm Oil (CPO)

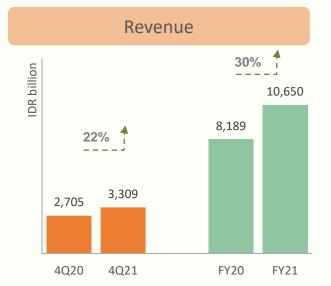


### Productivity resilience has helped us to perform optimally amid less-than-expected supply in 4Q21

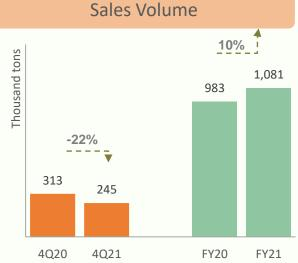








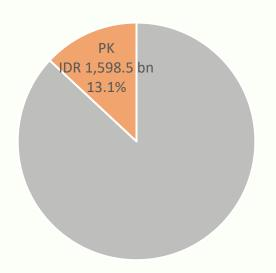


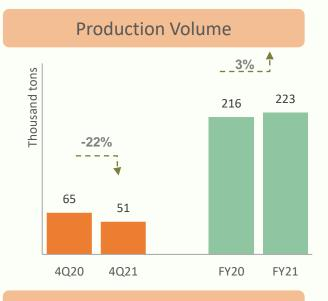


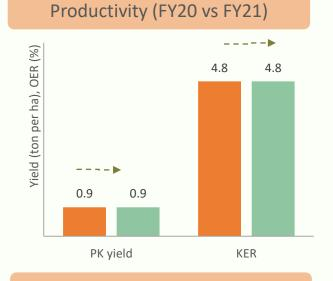
# Palm Kernel (PK)

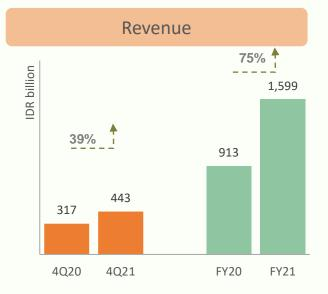


#### Commodity price has surged even more in the lauric oil market

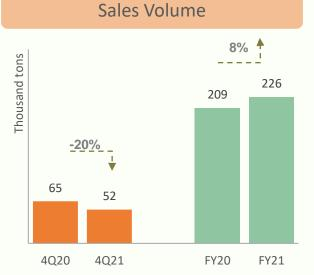












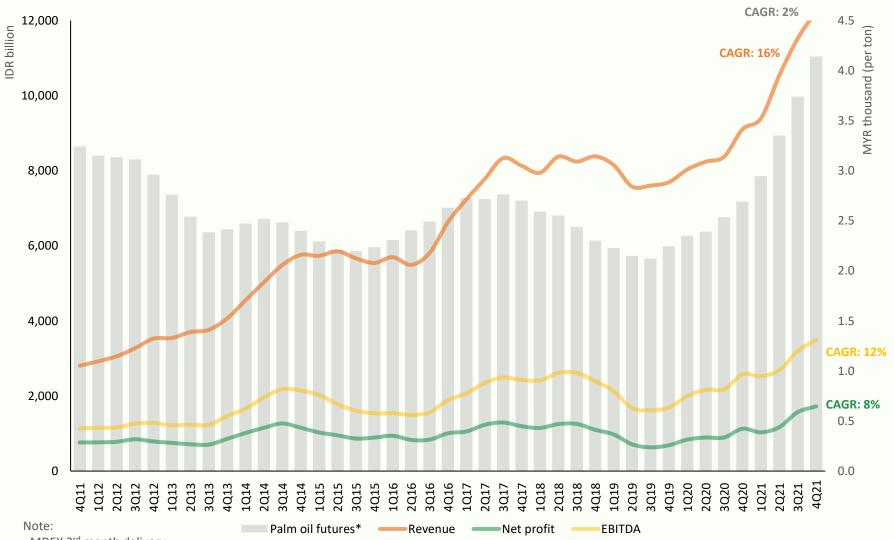




# Rising Fundamentals – Financial Performance



#### Financial growth in the past decade amidst headwinds from external factors



<sup>-</sup> MDEX 3<sup>rd</sup> month delivery

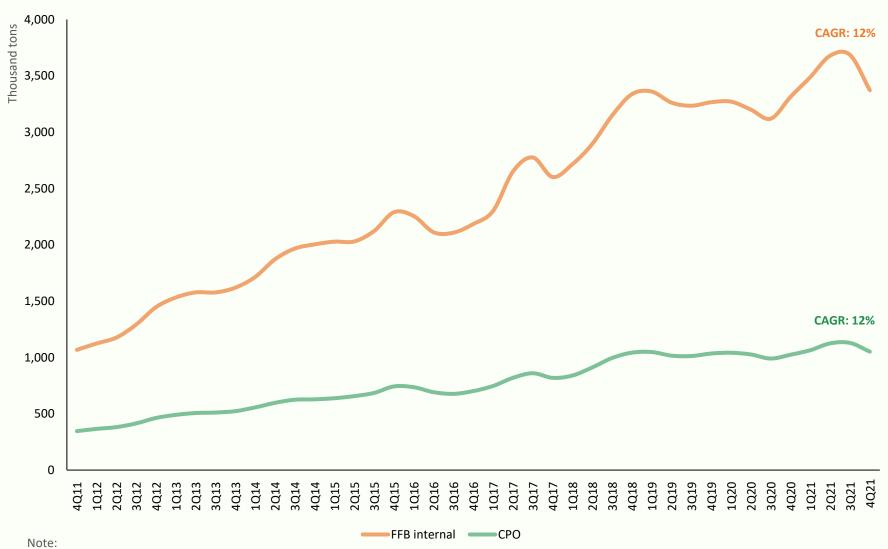
<sup>-</sup> CAGR calculation is based on 12-month rolling formula

<sup>-</sup> Net profit is attributable to Owners of the Company

# Rising Fundamentals – Production Performance



Rising production trend has been fueling our performance growth over the past decade



# Rising Fundamentals – Productivity



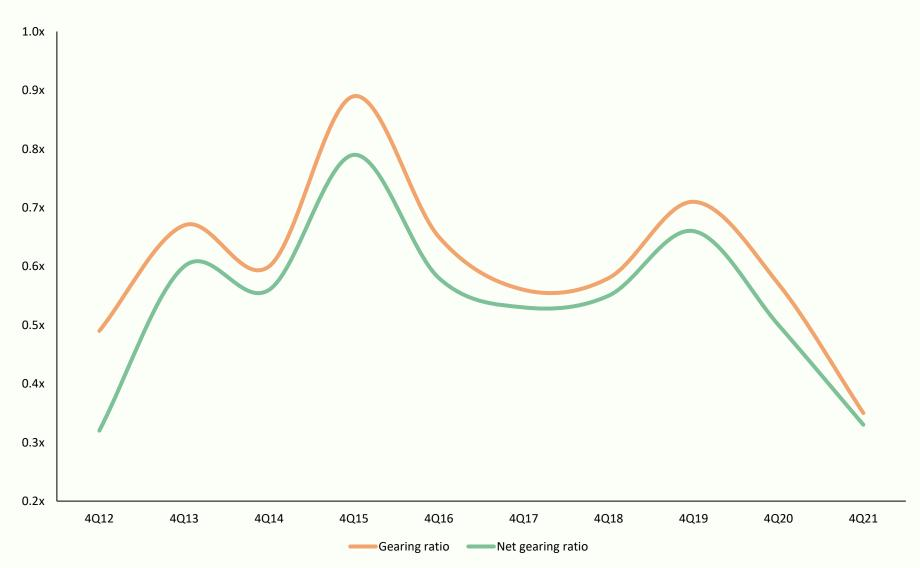
#### Excellence through discipline is the reason behind our productivity resilience



# Rising Fundamentals – Gearing Ratio



Robust performance in 2021 has paved the way for significant improvement in leverage ratio



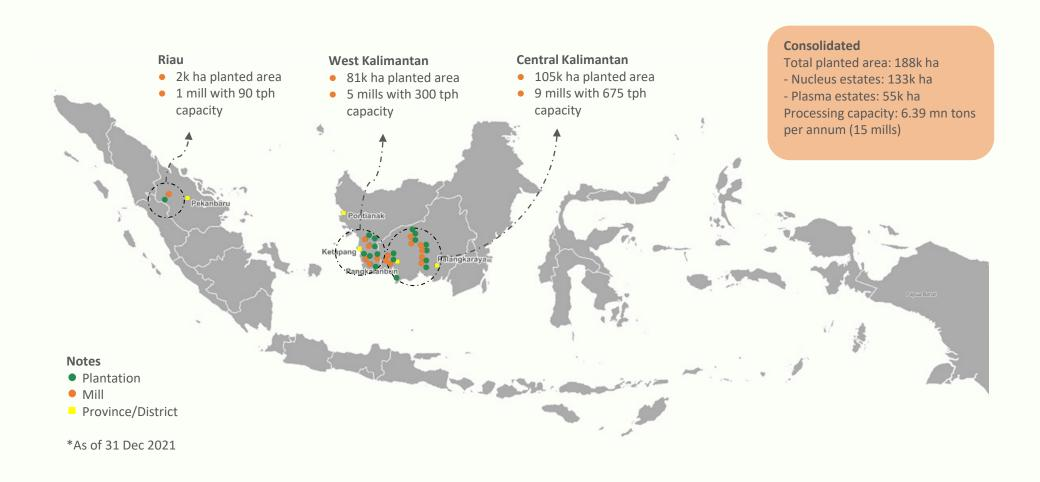




# Area of Operations



Considerable amount of our planted surface is strategically located in areas of good precipitation and temperature, well suited for oil palm cultivation

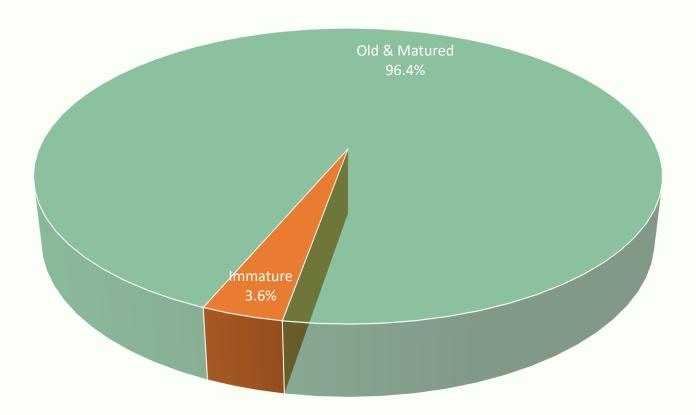


# Total Planted Area per 31 December 2021



Favorable age profile to produce optimal yield in upcoming years

Planted area of about 188k hectares, consisting of nucleus estates covering 133k hectares, and plasma estates covering 55k hectares; average age of 11.6 years old



### **Contact Us**



#### If you need further information, please email us at investor.relations@bumitama-agri.com



#### Bumitama Agri Ltd.

10 Anson Road #11-19 International Plaza Singapore 079903

Tel: +65 6222 1332 Fax: +65 6222 1336

Website: www.bumitama-agri.com

QR code for our website





### **THANK YOU**

#### **Important Notice**

This presentation has been prepared by Bumitama Agri Ltd. ("Bumitama" or the "Company") for informational purposes only. It is not to be constructed as investment or financial advice and does not constitute an offer or an invitation to invest in the Company.

This presentation may contain projections and forward-looking statements that reflect the Company's current views with respect to the future events and financial performance. These views are based on current assumptions which are subject to various risks and uncertainties which may change over time and cause actual results to differ materially from those projected. No assurance can be given that future events will occur, that projections will be achieved, or that the Company's assumptions are correct.

The information contained in this Presentation does not purport to be all-inclusive or to contain all of the information that may be material to an investor's decision. It should be noted that the information contained in this Presentation is subjected to further review, and that such information may be updated and/or amended from time to time as conditions change or more information becomes available. Some of those revisions or changes may be material. The figures stated here may also be rounded numbers from the actual figures posted in the Company's financial statements.

Each recipient of this Presentation should therefore perform their own independent analysis of the business, operations, financial condition, creditworthiness, status and affairs of Bumitama. Each recipient should also conduct their own enquiries into the adequacy, accuracy, and completeness of any information relating to the Company, as the information and data contained in this Presentation does not substitute for the recipient's independent evaluation and analysis.

This presentation is not an offering document and will be updated regularly if deemed necessary.