

BUMITAMA AGRI

Excellence through discipline

AGM 20 April 2023 FY2022 performance

Important Notice



This presentation has been prepared by Bumitama Agri Ltd. ("Bumitama" or the "Company") for informational purposes only. It is not to be constructed as investment or financial advice and does not constitute an offer or an invitation to invest in the Company.

This presentation may contain projections and forward-looking statements that reflect the Company's current views with respect to the future events and financial performance. These views are based on current assumptions which are subject to various risks and uncertainties which may change over time and cause actual results to differ materially from those projected. No assurance can be given that future events will occur, that projections will be achieved, or that the Company's assumptions are correct.

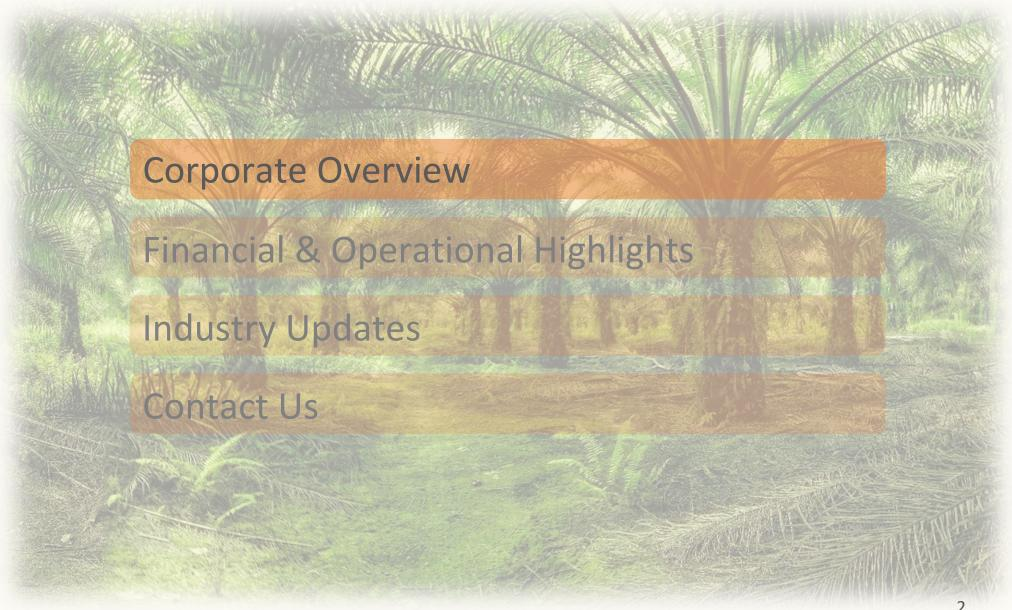
The information contained in this Presentation does not purport to be all-inclusive or to contain all of the information that may be material to an investor's decision. It should be noted that the information contained in this Presentation is subjected to further review, and that such information may be updated and/or amended from time to time as conditions change or more information becomes available. Some of those revisions or changes may be material. The figures stated here may also be rounded numbers from the actual figures posted in the Company's financial statements.

Each recipient of this Presentation should therefore perform their own independent analysis of the business, operations, financial condition, creditworthiness, status and affairs of Bumitama. Each recipient should also conduct their own enquiries into the adequacy, accuracy, and completeness of any information relating to the Company, as the information and data contained in this Presentation does not substitute for the recipient's independent evaluation and analysis.

This presentation is not an offering document and will be updated regularly if deemed necessary.

Table of Contents

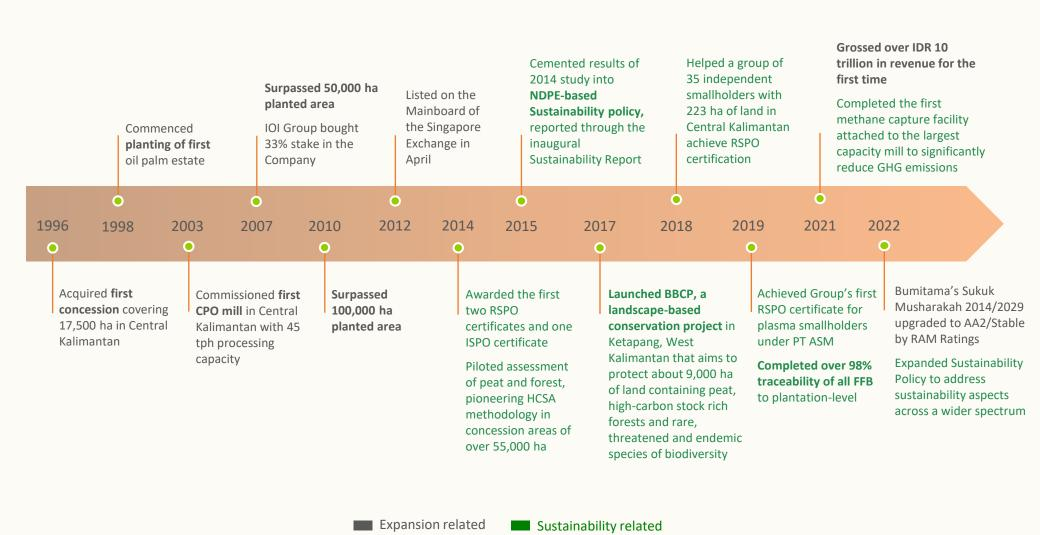




Milestones



Empowered by our motto: Excellence through Discipline, the Group endeavors to be a leading CPO producer through continuous improvement, focusing on productivity, cost efficiency, sustainability, and growth



Area of Operations



Considerable amount of our planted surface is strategically located in areas of good precipitation and temperature, well suited for oil palm cultivation

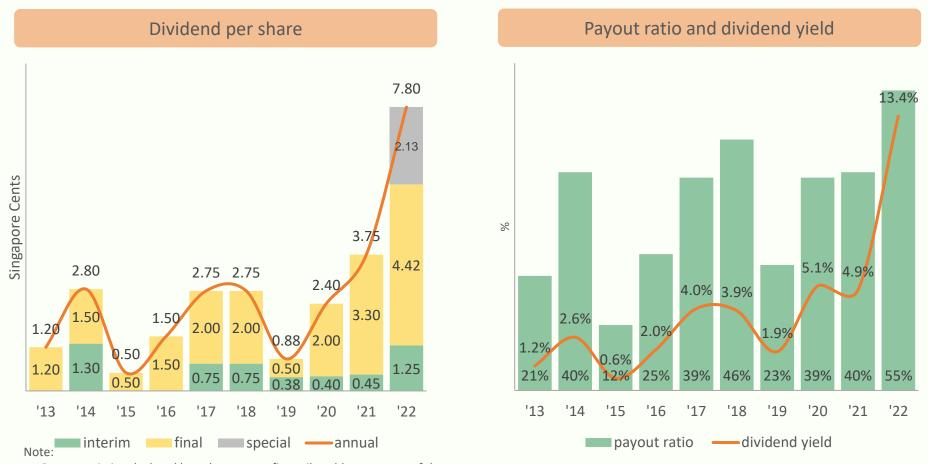


Committed to shareholders value creation



Dividend payout by Bumitama has trended up strongly in the past 3 years

- Annual dividend payment based on financial year 2022 amounted to 7.80 Singapore cents, more than double the previous record of 2021 payout
- Combined with the interim dividend of last September, total dividend yield reached 13.4%



- Payout ratio is calculated based on net profit attributable to owners of the company
- Dividend yield is a weighted average of interim, final, and special dividends at recording date
- Final and special dividends based on 2022 financial year, are subjected to AGM approval scheduled for 20 April 2023

Awards, Certificates, and Accolades









Asiamoney

Awarded 'Most Outstanding Company in Singapore (for the decade) for Small/Mid Caps Sector'



Financial Times

Featured as 'High Growth Companies Asia-Pacific'



The Straits Times Certificate

Recognized as a 'Distinguished Member of Singapore's Fastest Growing Companies 2020'



The Edge Billion Dollar Club

Awarded the 'Most Profitable Company' in the Agriculture Sector for 3 years in a row, from 2017 until 2019



Frost and Sullivan

Awarded the 'Emerging Palm Oil Plantation Company of the Year' in 2014

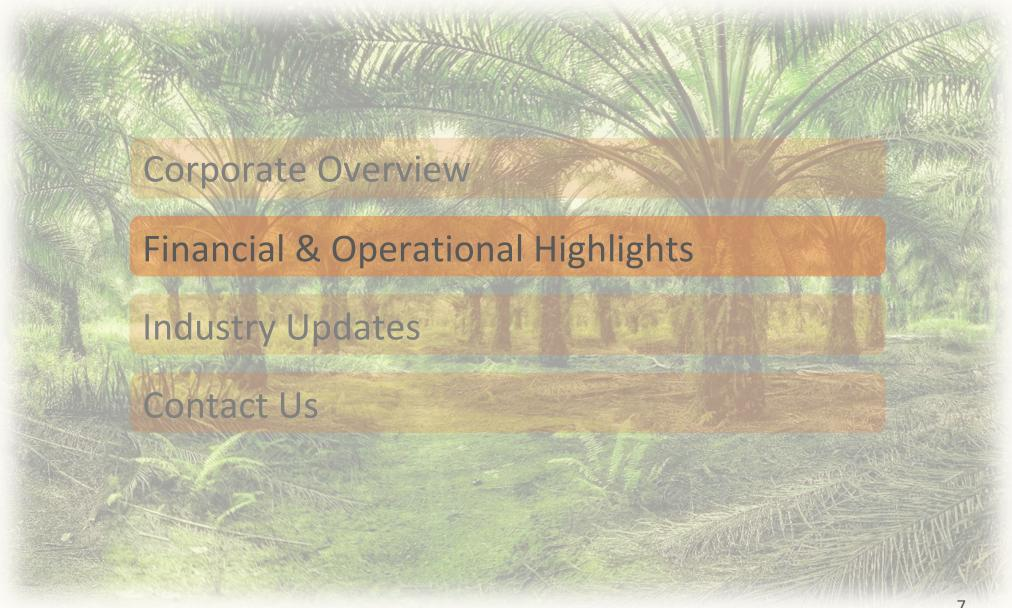


Forbes Asia

Awarded the 'Best under a Billion' Award in 2013

Table of Contents





Executive Summary – Full year 2022



The year 2022 was a year of two halves

- First half was dominated by palm oil price rally and production recovery, while the second half was a period of normalizing prices and low-cycle production anomaly due to intensifying extreme weather condition
 - The first triple-dip La Nina recorded in the 21st century, also likely to be the longest on record

Another year of stellar performance

- Highest average selling price on record, complimented by fresh new high operational performance amid
 negative effects caused by extreme weather condition through a series of well-prepared mitigation efforts
 - o FFB production (internal sources) reached 3.9 mn tons, translating to 21.4 tons of FFB per ha, or 4.8 tons CPO yield
 - Financial metrics across the board surged to record-high level; revenue, net income*, and EBITDA climbed 29%, 67%, and 63% versus the previous year, respectively. Hence, net and EBITDA margins reached 8-year high during the year

Fundamental remains intact in the upcoming year, both externally and internally

- It is proven that palm oil business is a defensive industry as it has largely gone unscathed in the past few years, despite swings in world economy, logistics-related supply shocks created by the pandemic, and the accompanying weather-related supply constraints
- Elevated level of palm oil futures prevails in the past 3 years, attributable to structurally changed supply demand dynamics compared to the long downtrend in the decade leading to 2020
- Going forward, Bumitama strong fundamentals will continue to pave the way for optimal outperformance, driven by favorable maturing age profile and precision agronomy practices that are executed in tandem with rigorous corporate values, as well as keeping tight control on financial costs while ensuring sustainability initiatives are updated with the everchanging nature of the business

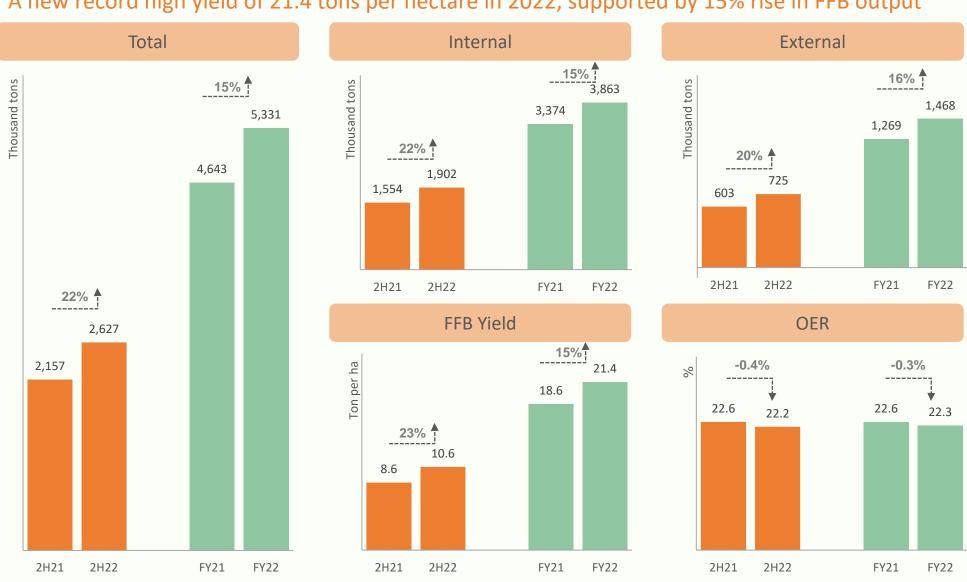
Note:

[·] Net profit stated above is attributable to Owners of the Company, excluding grossed up dividend-related withholding tax

FFB Harvest



A new record high yield of 21.4 tons per hectare in 2022, supported by 15% rise in FFB output



Income Statement Highlights



3,003

FY22

35.9

1,802

FY21

28.6

FY21

Despite the soft 2H22 performance, EBITDA margin in FY22 reached 8-year high



Note:

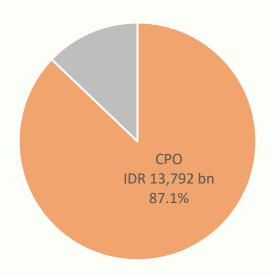
FY22

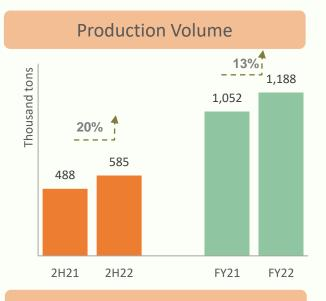
^{*} Net profit stated above is attributable to Owners of the Company, excluding grossed up dividend-related withholding tax

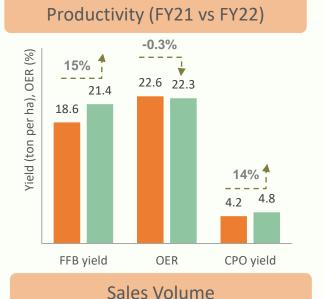
Crude Palm Oil (CPO)

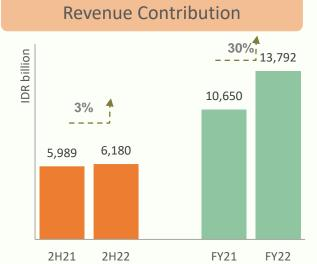


Surge in CPO sales in FY22 was largely attributable to higher ASP, and minimal operational disruptions









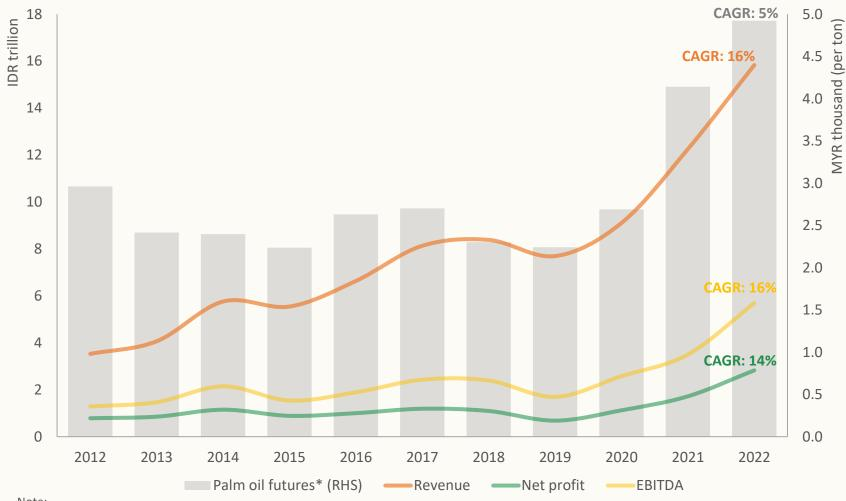




Strong Fundamentals – Financial Performance



Significant uptrend in palm oil price over the last three years propelled Bumitama's performance



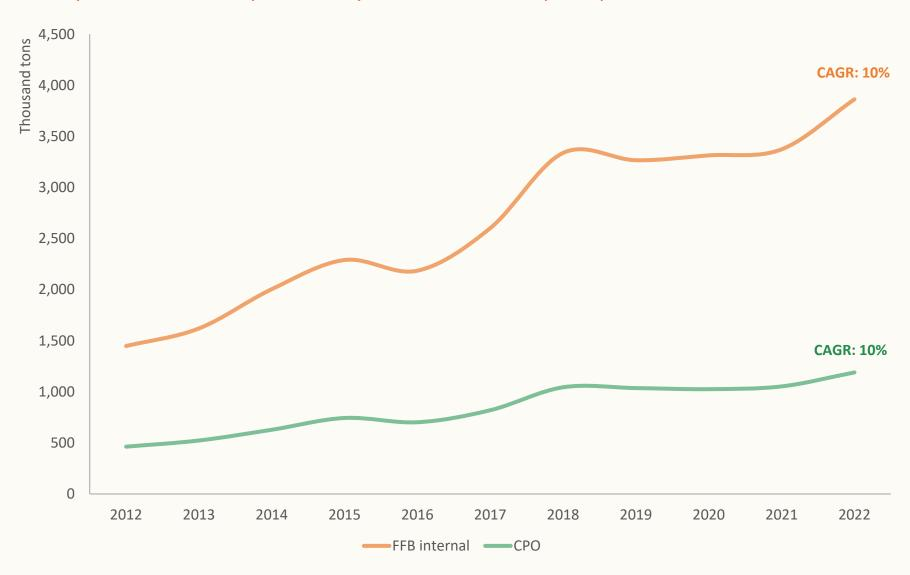
Note:

- MDEX 3rd month delivery
- Net profit is attributable to Owners of the Company

Strong Fundamentals – Production Performance



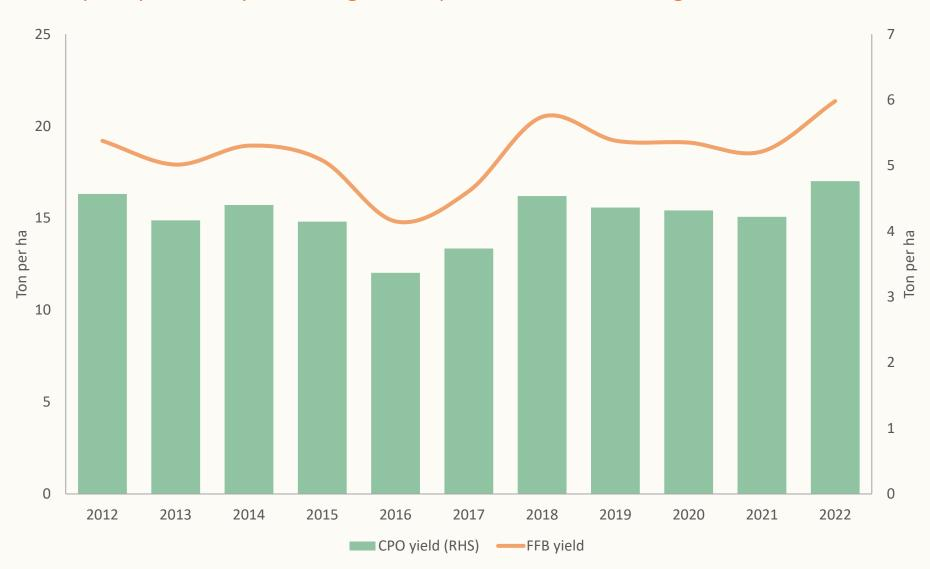
Resilient production in the past three years amidst the triple-dip La Nina weather condition



Strong Fundamentals – Productivity



Amidst triple-dip La Nina, yield managed to improve to reach record high level in FY22



Strong Fundamentals – Gearing Ratio



Robust performance in the past three years has paved the way for significant deleveraging

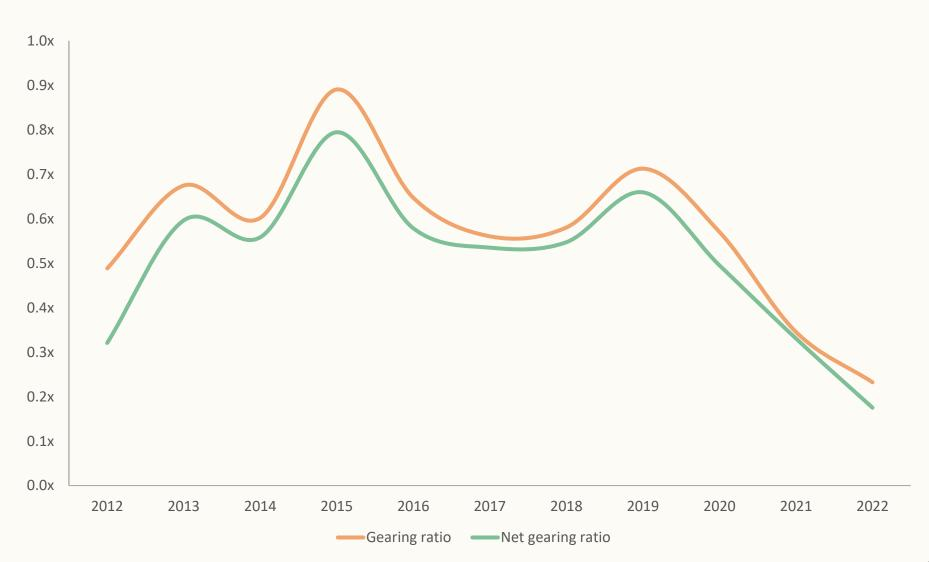


Table of Contents





Normalized spread – MDEX vs KPBN



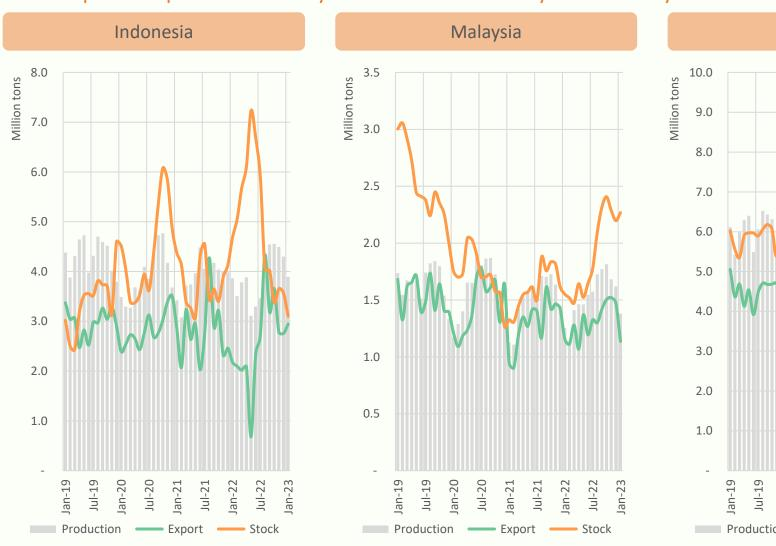
KPBN trading prices has maintained upwards of IDR11k since October '22

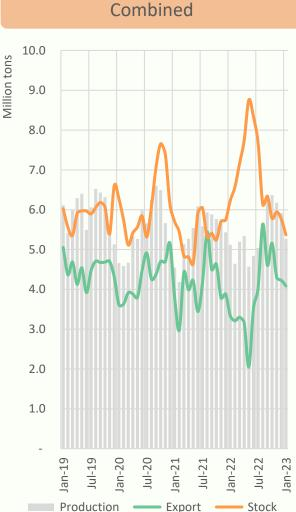


Burdensome stockpile is already out of the way



Global palm oil price is inversely correlated with Malaysia inventory level





Note:

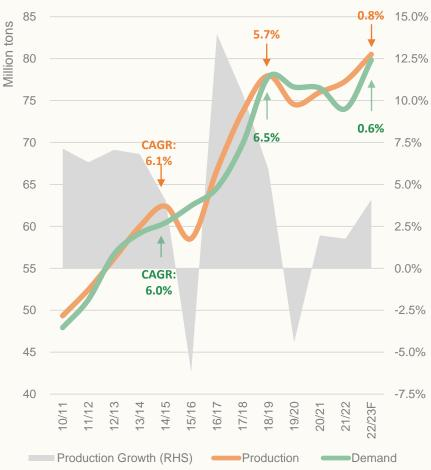
⁻ Extracted from Gapki for Indonesia and MPOB for Malaysia

Structurally changing supply demand dynamics

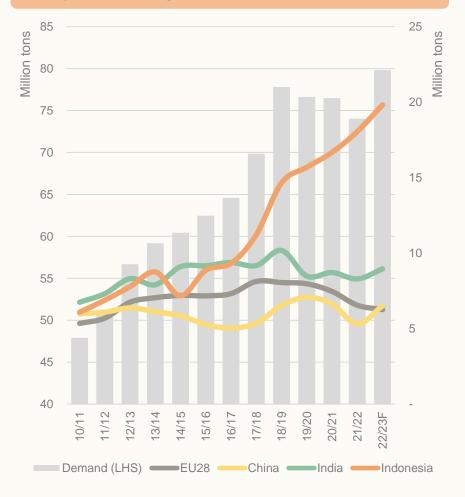


The 3 successive declines in global palm oil demand (2019-22). Is it due to weakening demand or supply constraint issue?

World production growth is slowing down notably



Rapid demand growth in Indonesia since 2015



Notes:

- Oilworld estimates
- Periods are stated in 12-month cycle, between Oct/Sep

Rapidly rising consumption in Indonesia



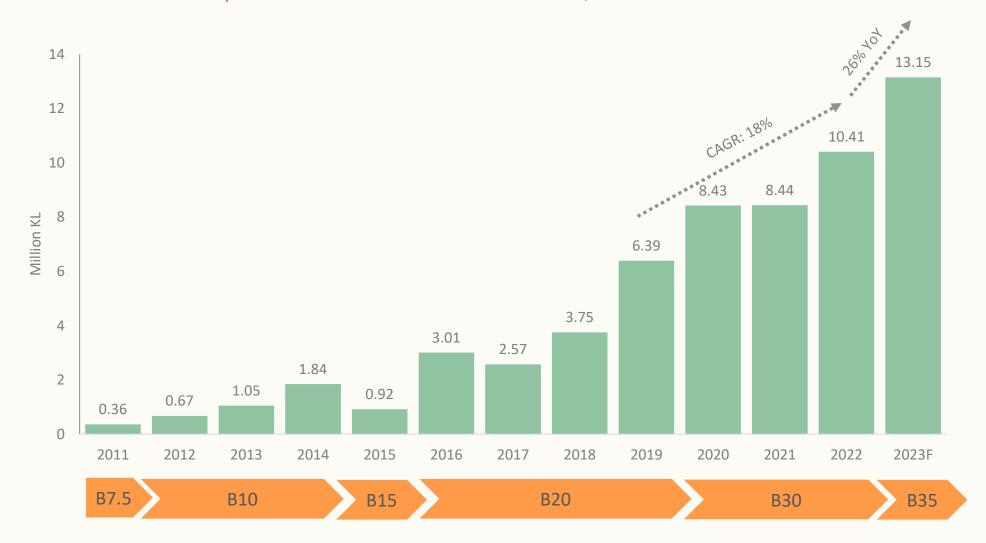
Indonesia palm oil output in 2022 declined further, so did export volumes by ~3 million tons YoY, for a total of >6 million tons since 2019 peak

	2018	2019	2020	2021	2022
STOK AWAL (1)	4,022	3,261	4,596	4,867	4,129
PRODUKSI CPO (2)	43,108	47,180	47,034	46,888	46,729
PRODUKSI CPKO (2)	4,280	4,648	4,549	4,412	4,519
TOTAL PRODUKSI	47,388	51,828	51,583	51,300	51,248
IMPOR (3)	49	104	44	59	52
KONSUMSI LOKAL (2)				-	
PANGAN (2)	8,704	9,860	8,428	8,954	9,941
OLEOKIMIA (2)	963	1,056	1,695	2,126	2,185
BIODIESEL	3,824	5,831	7,226	7,342	8,842
TOTAL KONSUMSI LOKAL	13,491	16,747	17,349	18,422	20,968
EKSPOR (3)				-	
CPO	6,554	7,399	7,171	2,482	3,583
Olahan CPO	23,822	23,677	21,103	25,481	21,519
СРКО	369	651	301	52	109
OLAHAN CPKO	1,484	1,396	1,529	1,458	1,060
BIODIESEL	1,356	1,090	31	167	367
OLEOKIMIA	2,746	3,218	3,871	4,036	4,166
TOTAL EKSPOR	36,333	37,430	34,007	33,674	30,803
KONS. LOKAL+EKSPOR	49,824	54,177	51,356	52,096	51,771
STOK AKHIR (1)	3,261	4,596	4,867	4,129	3,658

Indonesia biodiesel program to continue providing support



B35 mandate is anticipated to soak in 13.15 mn KL in 2023, or 26% rise vs 2022 level



Source: Ministry of Energy and Mineral Resources

Palm oil's success story in the past 40 years



Four decades of rising palm oil output

- Doubling years 1980, 1989(9), 1999(10), 2007(8), next stop in 2023(16)?
- 10mn increments 1989, 1999(10), 2004(5), 2007(3), 2011(4), 2014(3), 2016(2), next stop in 2023(7)?

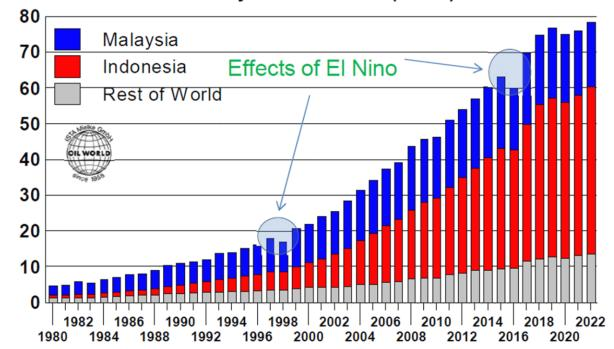
Palm oil the most productive oil crop.

It has many advantages.

Much higher yields per ha compared to other crops.

At 78.3 Mn T in calendar year 2022, palm oil accounts for for about 32% of world production of all oils & fats, which is achieved from only 6% of the area.

Palm Oil Production 1980 - 2022 in Major Countries (Mn T)





Nov 4, 2022

Your Information Provider - - Independent, Unbiased, Authoritative - - since 1958 - - www.oilworld.de

Significance of palm oil to world's demand of oils & fats



Palm oil accounts for 54% of world exports of oils & fats

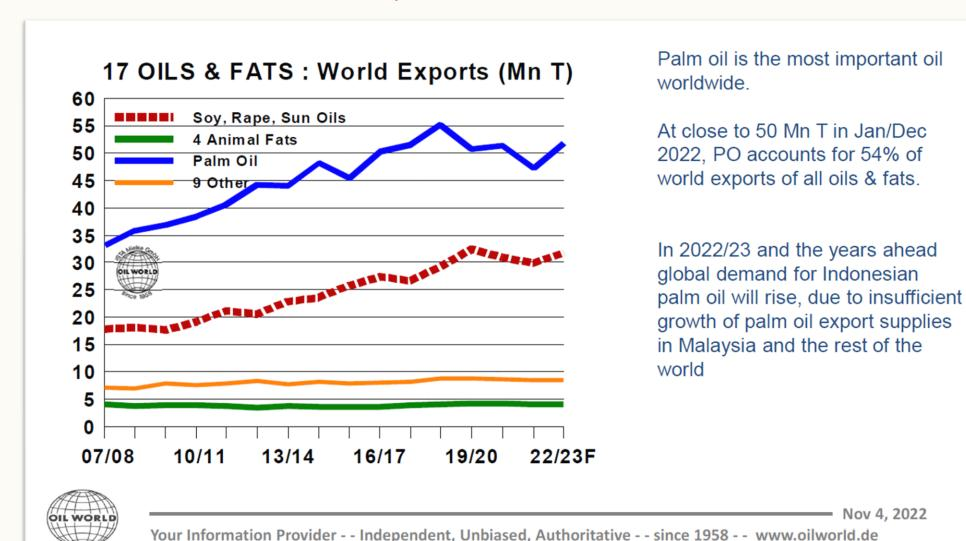
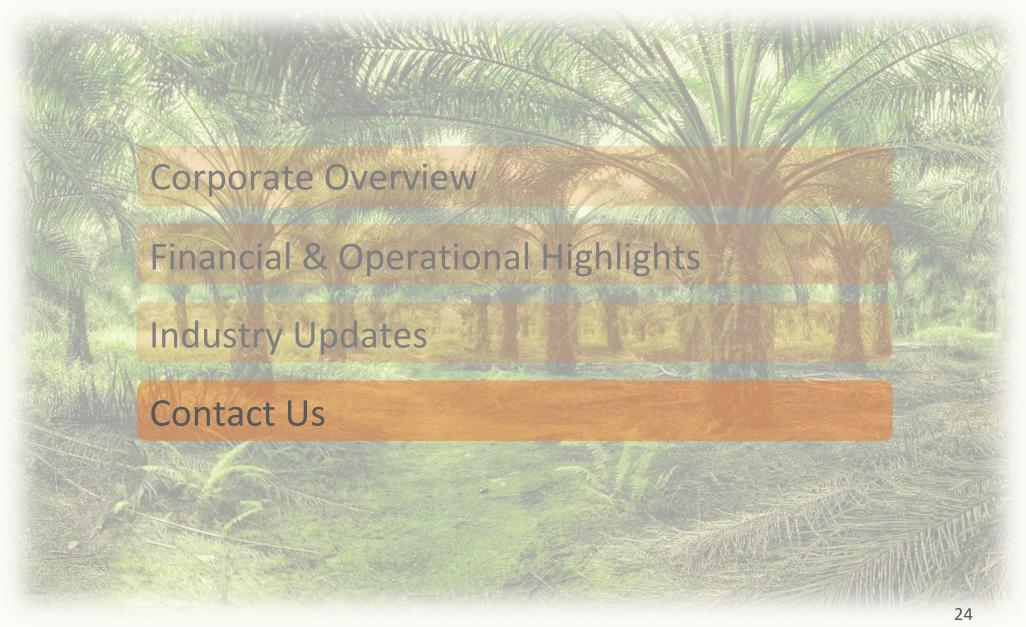


Table of Contents





Contact Us



If you need further information, please email us at investor.relations@bumitama-agri.com



Bumitama Agri Ltd.

10 Anson Road #11-19 International Plaza Singapore 079903

Tel: +65 6222 1332 Fax: +65 6222 1336

Website: www.bumitama-agri.com

QR code for our website





THANK YOU