

Excellence Through Discipline

Quarterly Performance First Quarter of 2024





Table of Contents

Performance Highlights

Performance Trend

Appendix

Executive Summary – First Quarter of 2024



A decent start

- Revenue increased 8% to IDR3.87 trillion in 1Q24, largely driven by rising volume
 - CPO sales in 1Q24, accounting 91% of total revenue, climbed 7% vs 1Q23 due to 7% rise in sales volume
 - PK sales spiked 19% YoY, which was also volume driven, at 18% higher versus 1Q23
 - While the 1% YoY rise in PK price looks negligible, it is worth noting that lauric oil market has started to rebound in early 2024 due to improving supply-demand dynamics
- The higher-for-longer rates by the Fed has strengthened US Dollar considerably, against most currencies. Among them, the Indonesian Rupiah
 - o Excluding the forex loss of 1Q24 versus gain in 1Q23, core earnings spiked 23% YoY to reach IDR373.69 billion
 - EBITDA in 1Q24 also climbed 8% YoY to reach IDR743.21 billion as EBITDA margin improved to 19.2%

Amidst the extreme weather conditions, 1Q24 was also a low cycle period for palm oil production, giving rise to a considerably tight supply situation

- Bumitama processed 8% more FFB in 1Q24 vs 1Q23, totaling 1.14 million tons of FFB
 - Internal FFB volume increased 2% YoY to 764 thousand tons
 - External FFB contribution spiked 20% YoY to 387 thousand tons
- CPO output climbed a little more, at 9% YoY, reaching 256 thousand tons in 1Q24
 - $\circ~$ Higher oil extraction rates also contributed, rising 0.4 percentage point to reach 22.5%

Indonesia's biodiesel mandate is again making headlines of late

 President-elect Prabowo Subianto is planning to hike biodiesel mandate further to B40 in the near term and eventually settling at B50 by 2029



Executive Summary

Table of Contents



Performance Trend

Appendix

FFB Harvest

2%

746

1Q23

4.1

1Q23

764

1Q24

4.2

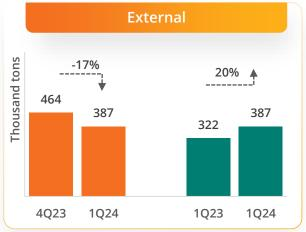
1Q24

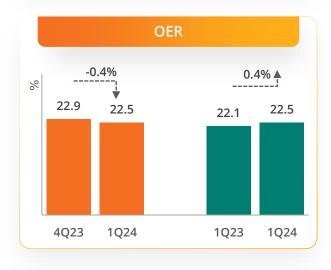
2%



In 1Q24, West Kalimantan estates contributed 7% YoY growth in internal FFB. On the other hand, Central Kalimantan region booked 60% YoY rise in external FFB







Notes:

* FFB production from internal sources refers to harvested volume from nucleus and plasma estates under management

Income Statement Highlights



Excluding forex swing arising from the higher-for-longer rates by the Fed, core earnings in 1Q24 amounted to IDR373.69 billion, or 23% higher versus 1Q23 figure

Gross Profit

EBITDA

1%

811

1Q23

687

1023

8%

743

1024

-13%

822

1Q24

-22%

743

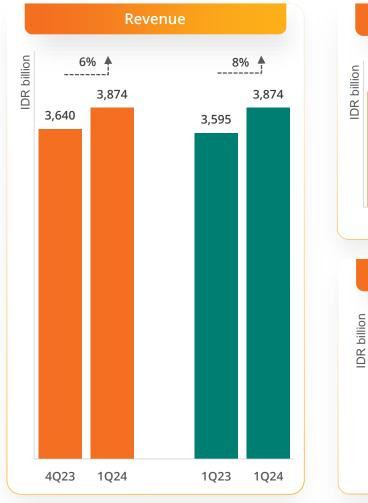
1024

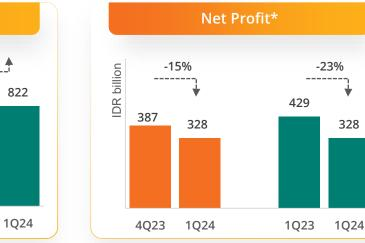
947

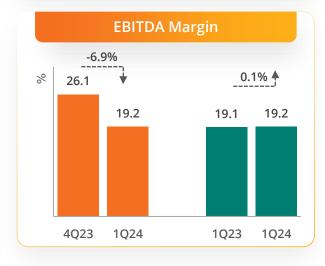
4Q23

950

4023







Notes:

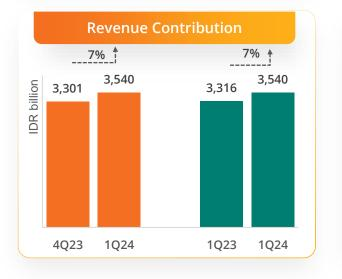
* Net profit is attributable to Owners of the Company

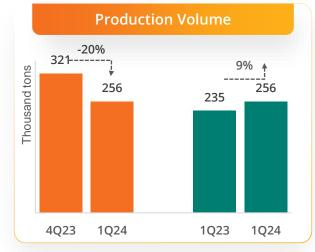
Crude Palm Oil (CPO)



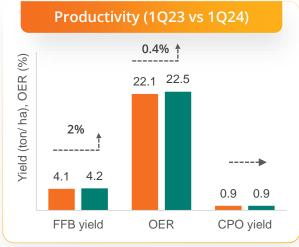
Sales contribution from CPO in 1Q24 climbed 7% YoY as the 7% rise in sales volume more than offset the 1% decline in price

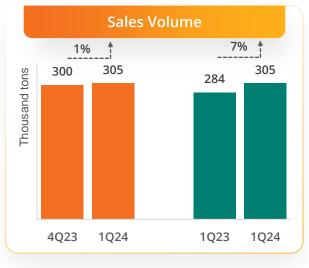








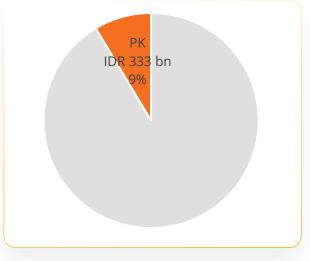


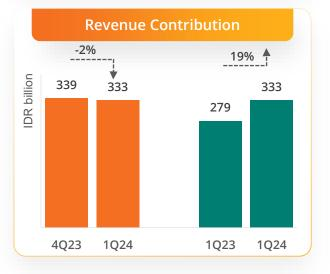


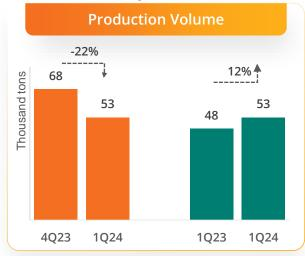
Palm Kernel (PK)



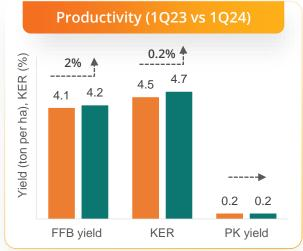
Price of palm kernel has started to appreciate in par with substitutes in lauric oil market, resulting in outperformance over CPO in 1Q24











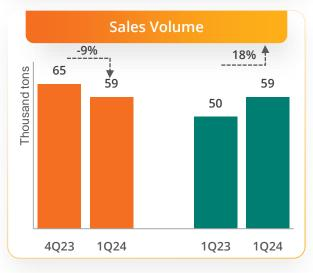




Table of Contents

Executive Summary

Performance Highlights

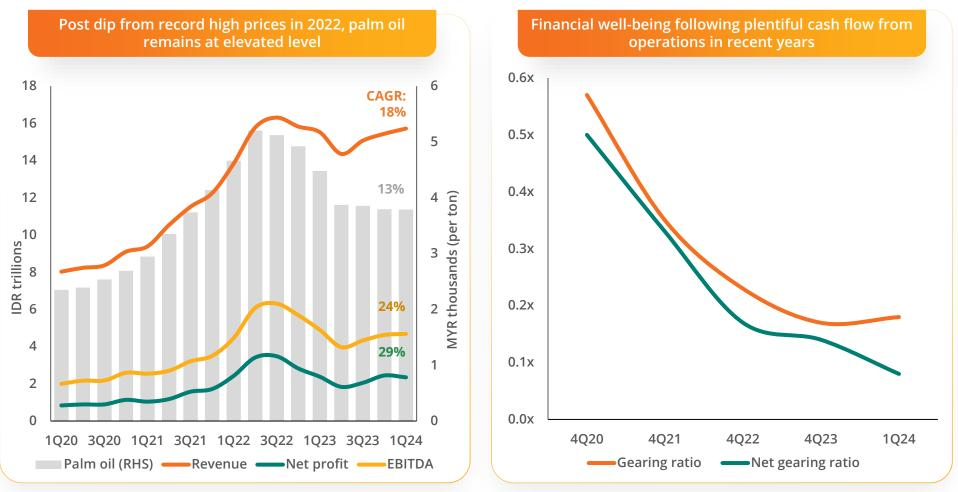
Performance Trend

Appendix

Fundamentally strong



Improving industry prospects in the past five years have resulted in robust financial performance and paved the way for significant deleveraging



Notes:

MDEX 3rd month contract | Net profit is attributable to Owners of the Company | CAGR calculation is based on 12-month rolling formula

Operational outperformance and resilience



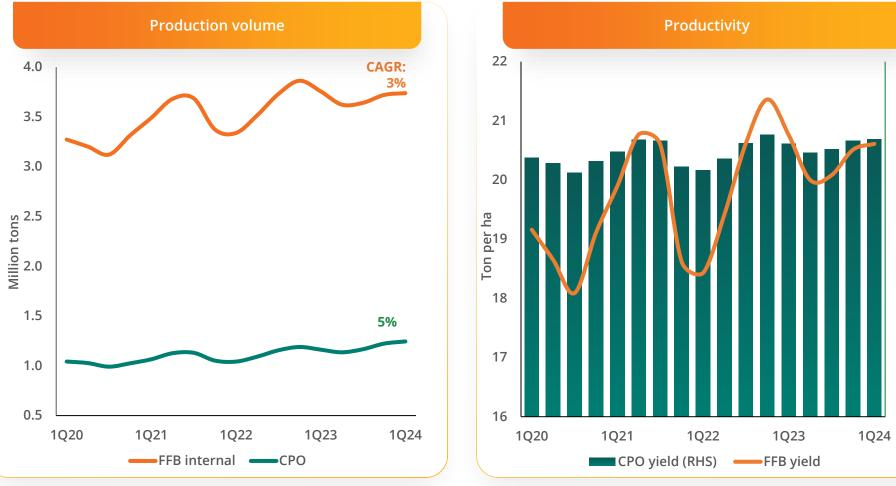
6

5

س Ton per ha

2

Excellence through discipline is the driving force behind our best agronomy practices through synergy creation amongst tens of thousands of individuals working in unity



Notes:

The figures above are based on 12-month rolling formula | CPO yield is calculated using consolidated OER



Executive Summary

Table of Contents

Performance Highlights

Performance Trend



Area of Operations



Considerable amount of our planted surface is strategically located in areas of good precipitation and temperature, well suited for oil palm cultivation



Notes



- Mill
- Province/District

Consolidated

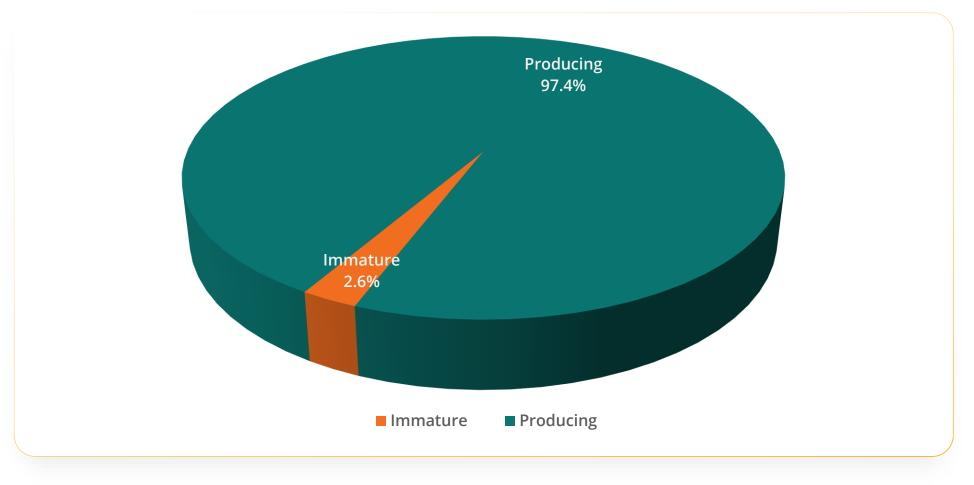
- Total planted area: 187k ha
 - Nucleus estates: 124k ha
- Plasma estates: 63k ha
- •• Processing capacity: 6.75 mn tons per annum (16 mills)

Data presented is as of 31 March 2024

Total Planted Area



Planted area of about 187k hectares, consisting of nucleus estates covering 124k hectares, and plasma estates covering 63k hectares; average age is 14 years old



Contact Us



If you need further information, please email us at investor.relations@bumitama-agri.com



Bumitama Agri Ltd. 10 Anson Road #11-19 International Plaza Singapore 079903 Tel: +65 6222 1332 Fax: +65 6222 1336 QR code for our website

www.bumitama-agri.com

Thank You



Important Notice

This presentation has been prepared by Bumitama Agri Ltd. ("Bumitama" or the "Company") for informational purposes only. It is not to be constructed as investment or financial advice and does not constitute an offer or an invitation to invest in the Company.

This presentation may contain projections and forward-looking statements that reflect the Company's current views with respect to the future events and financial performance. These views are based on current assumptions which are subject to various risks and uncertainties which may change over time and cause actual results to differ materially from those projected. No assurance can be given that future events will occur, that projections will be achieved, or that the Company's assumptions are correct.

The information contained in this Presentation does not purport to be all-inclusive or to contain all of the information that may be material to an investor's decision. It should be noted that the information contained in this Presentation is subjected to further review, and that such information may be updated and/or amended from time to time as conditions change or more information becomes available. Some of those revisions or changes may be material. The figures stated here may also be rounded numbers from the actual figures posted in the Company's financial statements.

Each recipient of this Presentation should therefore perform their own independent analysis of the business, operations, financial condition, creditworthiness, status and affairs of Bumitama. Each recipient should also conduct their own enquiries into the adequacy, accuracy, and completeness of any information relating to the Company, as the information and data contained in this Presentation does not substitute for the recipient's independent evaluation and analysis.

This presentation is not an offering document and will be updated regularly if deemed necessary.